ARCHITECTURAL FENCE GUIDE

CONSTRUCTION SPECIFICATION 32 31 00



ORNAMENTAL STEEL FENCES & GATES | ORNAMENTAL ALUMINUM FENCES & GATES | HIGH SECURITY FENCES & GATES | ENGINEERED CANTILEVER, ROLL & PEDESTRIAN EGRESS GATES



AMERISTARPERIMETER.COM | 800-321-8724

Experience a safer and more open world



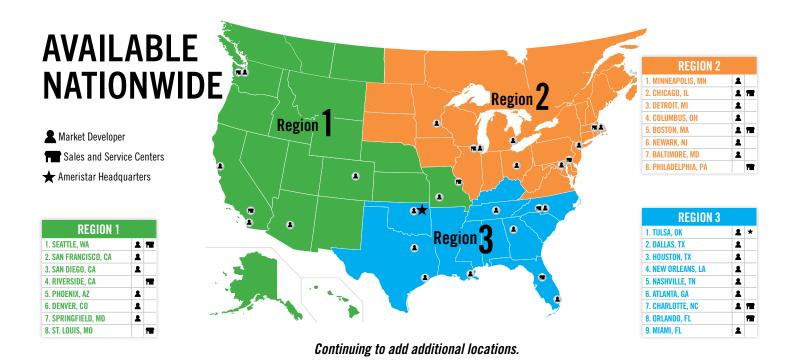


ARCHITECTURAL SUPPORT AND SOLUTION SERVICES

Ameristar's Project Solution Specialists are experienced in every facet of perimeter security design. Our goal is to assist the architectural community in finding the best perimeter and entry solutions for their projects.

SERVICES

- Extensive library of project photos
- BIM & CAD drawings
- Architectural specifications
- Project budget quotes



EDUCATION

As a registered AIA/CES provider, we offer a variety of educational LU, HSW and CE programs to help you make informed decisions, including the following:

- Architectural Perimeter Security Alternatives
- Bollards Perimeter Security and Traffic Management Design & Practices
- Codes and Standards Affecting the Perimeter Security Industry
- Fence Framework Design and Construction Standards
- Integration of Safety Standards Site/Climate Conditions with Gates and Automation
- Perimeter Security Planning, Site Planning Through Assessment
- Understanding Modern Ornamental Fence Products and Applications

All programs listed above qualify for AIA/CES learning units.

See complete list of all programs offered at ameristarperimeter.com/us/en/resources/architect-resources

AFFILIATES

- Airports Council International ACI-NA (ACI)
- American Association of Airport Executives (AAAE)
- American Fence Association (AFA)
- American Institute of Architects (AIA)
- American Society for Industrial Security (ASIS)
- American Society of Landscape Architects (ASLA)
- Chain Link Fence Manufacturers Institute (CLFMI)
- Security Industry Association (SIA)
- Society of American Military Engineers (SAME)

See full list of affiliates on our website





MONTAGE® PRODUCTS

Profusion Welded
Ornamental Steel Fence

MONTAGE II®

Industrial Ornamental Steel Fence

MONTAGE COMMERCIAL®

Commercial Ornamental Steel Fence

MONTAGE PLUS®

Ornamental Steel Fence

Montage fence systems are coated inside and out for maintenancefree protection.



Montage fence systems are backed by over 30 years of excellence in the fencing industry.



Ameristar is committed to providing products that meet the Buy American Act.



Ameristar
products
have the
opportunity
to earn
LEED points.







PROFUSION WELDING

Montage fence panels are fabricated through a welding technique that combines laser and fusion technology to create a virtually invisible structural connection at every picket to rail intersection.


Montage welded steel construction is unmatched in strength and durability.

RAKEABLE VS STAIR-STEP

The ProFusion welded picket to rail connection is the method used to construct Montage panels, which allows a minimum biasability of 25%, eliminating any possible security risks due to large gaps under the fence panels.

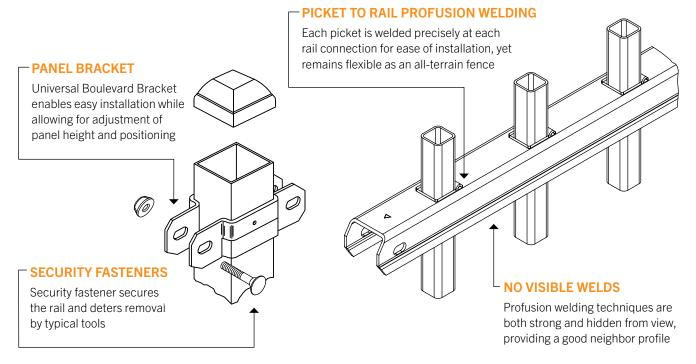


FULLY RAKEABLE PANELS



STAIR-STEPPING PANELS





E-COAT[™]

Major corrosion problems start from the inside. That's why all products in the Montage® family are coated inside and out. Our galvanized steel framework is subjected to a multi-stage pre-treatment/wash, followed by a duplex cathodic electrocoat system consisting of an epoxy primer, which significantly increases corrosion protection, and an acrylic topcoat, which provides the protection necessary to withstand adverse weathering effects.




PRE-TREATMENT















































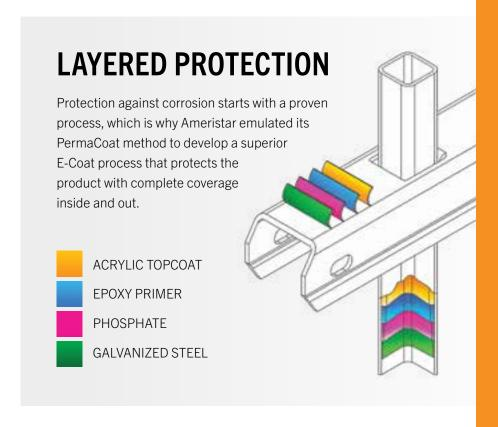
Immersion processes coat and cleanse the inside of the fence components as thoroughly as the outside. This prevents corrosion, giving Montage products the ability to withstand the elements and be maintenance-free.











MONTAGE II®

Industrial Ornamental Steel Fence









Built for strength yet a penchant for beauty, Montage II is an industrial grade steel fence that delivers on both levels. Superior welding techniques create a profile that lends itself to landscaping design while maintaining a level of perimeter security that is unmatched.

- State Facilities
- Government Facilities
- Airports
- Water Treatment & Storage
- Public Housing Authorities
- Parks & Recreation
- Stadiums & Event Centers
- Universities
- Hospitals
- K-12 Schools

RAILS

POSTS

HEIGHTS

1" SQ. x 14 GA.

1.75" x 1.75" x 12 GA.

2.5" SQ. x 12 GA. 3" SQ. x 12 GA. 3', 3½', 4', 4½', 5', 6', 7', 8'




Montage II gate options vary from swing gates for pedestrian or vehicle access to sliding gates for high-functioning points of entry. Each of these gate systems is individually constructed to provide project specific performance.

STYLES









ADORNMENTS









COLOR

Refer to color sample for actual color



BLACK







MONTAGE COMMERCIAL®

Commercial Ornamental Steel Fence









Montage Commercial steel fences have redefined the commercial fence industry with strength that matches the level of security demanded. In the past commercial fencing was defined as a chain link fence with three strands of barb wire, today Montage Commercial ornamental fences are the standard for security fencing.

- Commercial Developments
- Municipal Facilities
- Self Storage
- Parking Facilities
- Parks & Recreation
- Universities
- K-12 Schools

PICKETS RAILS POSTS HEIGHTS

.75" SQ. x 14 GA. 1.4375" x 1.5" x 14 GA. 2.5" SQ. x 14 GA. 7', 8'



Montage Commercial gate options vary from swing gates for pedestrian or vehicle access to sliding gates for high-functioning points of entry. Each of these gate systems is individually constructed to provide project specific performance.

STYLES

Also available in Pool, Pet & Play (3" air spacing)*



ADORNMENTS



COLOR

Refer to color sample for actual color









MONTAGE PLUS®

Ornamental Steel Fence









The Montage Plus ornamental steel fence has the versatility to fit many different project applications. With its ability to traverse varying grades, variety of distinct product styles and unmatched coating performance, Montage Plus is the preferred choice for ornamental fence.

- Commercial Developments
- Self Storage
- Apartments (Multi-Family)
- Parks & Recreation
- Schools & Universities
- Childcare Facilities

PICKETS

RAILS

POSTS

HEIGHTS

.75" SQ. x 18 GA.

1.4375" x 1.50" x 14 GA.

2.50" SQ. x 16 GA.

3', 31/2', 4', 41/2', 5', 6'



Montage Plus gate options vary from swing gates for pedestrian or vehicle access to sliding gates for high-functioning points of entry. Each of these gate systems is individually constructed to provide project specific performance.

STYLES

Also available in Pool, Pet & Play (3" air spacing)*









CLASSIC™*

MAJESTIC™

GENESIS"

WARRIOR

ADORNMENTS











QUAD FLARE

TRIAD ROYALTY

BALL CAP

UTTERFLY DOU Scroll Rii

RINGS

COLOR

Refer to color sample for actual color











AEGIS® PRODUCTS

Internally secured Ornamental Steel Fence

AEGIS II® Xtreme

Pedestrian Ornamental Railing

AEGIS II[®]

Industrial Ornamental Steel Fence

AEGIS PLUS®

Commercial Ornamental Steel Fence

Ameristar's Aegis fence systems are protected to endure the elements and are maintenance-free.



Ameristar's Aegis fence systems are backed by over 30 years of excellence in the fencing industry.



Ameristar is committed to providing products that meet the Buy American Act.



Ameristar
products
have the
opportunity
to earn
LEED points.



FORERUNNER® LOCKING SYSTEM

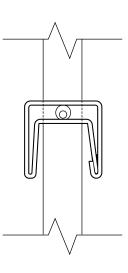
Ameristar crafted the ForeRunner rail to increase strength through architecture. The innovative design of the ForeRunner rail contains an internally secured rod that allows for variable pitch connection, high-angle biasability and eliminates the need for visually unappealing external fasteners. The ForeRunner rail is galvanized inside and out to protect against internal corrosion, putting it in the upper echelon of fencing solutions.

Increased security

The ForeRunner Rail with internal retaining rod prevents the attachment from being compromised. Fasteners are not exposed.

Aesthetic details

"Good Neighbor Design" rod follows
ForeRunner centerline providing a clean and
uninterrupted look, void of visible screws or rivets.




RAKEABLE VS STAIR-STEP

Having a unique picket to rail connection allows Aegis products a minimum biasability of 25%, eliminating any possible security risks due to large gaps under the fence panels.

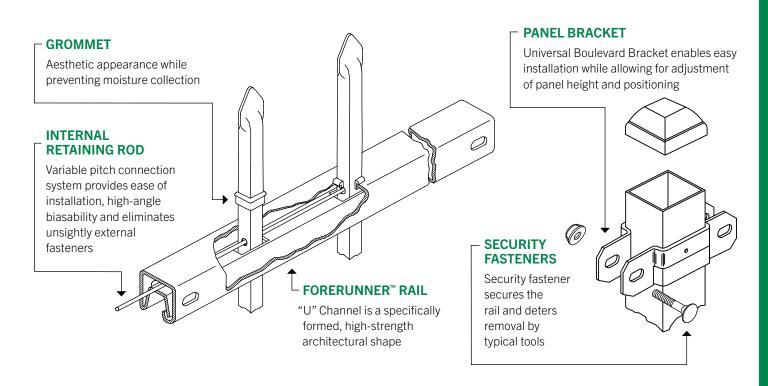


FULLY RAKEABLE PANELS



STAIR-STEPPING PANELS






PERMACOAT[™]


The majority of Ameristar products are protected by the unique PermaCoat process. Our pre-galvanized steel base material is subjected to an 11-stage process to cleanse & prepare the steel for a dual top-coat finish. PermaCoat's corrosion resistant abilities far surpass those of painted surfaces and have a "no-mar" polyester powder top coat. This dual coating not only provides resistance from weathering but also reduces scratch and burnishing marks typically encountered during shipping.



PRE-TREATMENT












DOUBLE **COATING**















Final wash in H2O to remove any excess debris or particles

6



DRYING OVEN

Eliminates all moisture prior to double coating



Once completed, these 7 stages will have removed everything from the surface of the steel that might inhibit the finish from properly adhering during the next 4 stages of the coating process.

CORROSION TESTING

Corrosion occurs more easily without the proper preparation and protection, which is why Ameristar has put our fence products to the test based on ASTM B117 standards. The results speak for themselves.



PAINTED STEEL



PRIMED & PAINTED STEEL



SINGLE COAT PROCESS
Iron Phosphate +
Polyester Powder Coat



SINGLE COAT PROCESS

Phosphate +
Polyester Powder Coat



PERMACOAT PROCESS

Phosphate +

Epoxy Powder Coat +

Polyester Powder Coat

AEGIS II® XTREME

Pedestrian Ornamental Railing









PRIMARY APPLICATION

Pedestrian Railing for Bridges

Engineered to meet AASHTO LRFD

Aegis II Xtreme is the obvious front-runner in strength and durability for decorative pedestrian bridge railing. With a dual ForeRunner rail and multi-layer coating, this pedestrian railing is unmatched in overall product performance. In addition, the manufactured design of Aegis II Xtreme allows for a simplistic installation that yields extreme project savings.

RAILS

POSTS

HEIGHTS

1" SQ. x 14 GA.

1.75" x 3.5" x 14 GA. **DUAL FORERUNNER™ RAILS** 4" SQ. x 11 GA.

31/2', 4', 5', 6', 7' & 8'



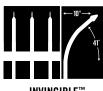
The innovative design of the Dual ForeRunner rail contains an internally secured galvanized retaining rod that allows for variable pitch connection, biasability and eliminates the need for visually unappealing external fasteners. Galvanized inside and out to protect against internal corrosion, the Dual ForeRunner rail is in the upper echelon of decorative railing options.

STYLES









ADORNMENTS









COLORS

Refer to color sample for actual color









Custom colors also available







AEGIS II®

Industrial Ornamental Steel Fence









The strength of Aegis II is rivaled only by the elegance of its profile. Manufactured as an industrial grade fence system, it is designed for strength and durability. Balanced by the beauty of its design features, Aegis II matches the level of security demanded by any application.

- Stadiums & Event Centers
- Universities
- Airports
- Water Treatment & Storage
- Public Housing Authorities
- State Facilities
- Municipal Facilities
- Parks & Recreation
- Hospitals
- K-12 Schools

RAILS

POSTS

HEIGHTS

1" SQ. x 14 GA.

1.75" x 1.75" x 14 GA. FORERUNNER™ RAILS

2.5" SQ. x 12 GA. 3" SQ. x 12 GA. **3', 3½', 4', 5', 6', 7', 8', 9', 10'**Custom heights also available



Aegis II gate options vary from swing gates for pedestrian or vehicle access to sliding gates for high-functioning points of entry. Each of these gate systems is individually constructed to provide project specific performance.

STYLES









ADORNMENTS











(internally secured)

COLORS

Refer to color sample for actual color









Custom colors also available








AEGIS PLUS®

Commercial Ornamental Steel Fence









Aegis Plus combines strength greater than most commercial steel fences with a surface finish that is essentially maintenance-free. The size of Aegis Plus works well for numerous applications where users are seeking greater strength and a more substantial look without the high cost of industrial fencing.

- Municipal Facilities
- Self Storage
- Parks & Recreation
- Event Centers
- K-12 Schools
- Childcare Facilities

PICKETS

RAILS

POSTS

HEIGHTS

.75" SQ. x 17 GA.

1.5" x 1.5" x 14 GA. FORERUNNER™ RAILS

2.5" SQ. x 12 GA.

3', 3½', 4', 5', 6', 7', 8'Custom heights also available



Aegis Plus gate options vary from swing gates for pedestrian or vehicle access to sliding gates for high-functioning points of entry. Each of these gate systems is individually constructed to provide project specific performance.

STYLES









ADORNMENTS



QUAD

FLARE



TRIAD





RING





(internally secured)

SCROLL

DOUBLE RINGS

COLORS

Refer to color sample for actual color











Custom colors also available










AEGIS STEEL RAIL STRENGTH COMPARISON


STRUCTURAL PARAMETERS		FORERUNNER™ AEGIS II°	SQUARE RAIL INDUSTRIAL	FORERUNNER™ AEGIS PLUS°	SQUARE RAIL COMMERCIAL
Architectural Profile of rail shape. Vertical Design Loads are per rail. (For capacity of fence panel, multiply by number of rails)		1.75"	2"	1.5"	1.5"
T _{eff} = Effective Wall Thickness (inches)		.160	.083	.160	.095
S _v = Section Modulus (inches vertical)		.1624	.188	.1612	.115
S _h = Section Modulus (inches horizontal)		.367	.309	.254	.147
Vertical Load Data PV _f = Ultimate Vertical	6' span	676#	523#	652#	320#
	8' span	506#	392#	492#	239#
Horizontal Load Data PH _f = Ultimate Horizontal	6' span	1,020#	859#	639#	409#
	8' span	765#	644#	482#	306#
Vertical Load Data* PV _d = Vertical Design Load @ 66° F _y	6' span	446#	345#	430#	211#
	8' span	334#	259#	325#	158#
Horizontal Load Data* PH _d = Horizontal Design Load @ 66° F _y	6' span	673#	567#	422#	270#
	8' span	505#	425#	318#	202#

^{*} Recommended load value for safe structural design / allowable strength = $.66^{\circ}$ F









ECHELON® PRODUCTS

Internally Secured Ornamental Aluminum Fence

ECHELON II[®]

Industrial Ornamental Aluminum Fence

ECHELON PLUS®

Ornamental Aluminum Fence

Echelon fence systems are protected to endure the elements and are maintenance-free.



Echelon fence systems are backed by over 30 years of excellence in the fencing industry.

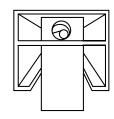


Ameristar is committed to providing products that meet the Buy American Act.



FORERUNNER® LOCKING SYSTEM

Ameristar crafted the ForeRunner rail to increase strength through architecture. The innovative design of the ForeRunner rail contains an internally secured rod that allows for variable pitch connection, high angle biasability and eliminates the need for visually unappealing external fasteners.



Increased security

The ForeRunner Rail with internal retaining rod prevents the attachment from being compromised. Fasteners are not exposed.

Aesthetic details

"Good Neighbor Design" rod follows ForeRunner centerline providing a clean and uninterrupted look, void of visible screws or rivets.

RAKEABLE VS STAIR-STEP

Having a unique picket to rail connection allows Echelon products a minimum biasability of 12.5%, eliminating any possible security risks due to large gaps under the fence panels.

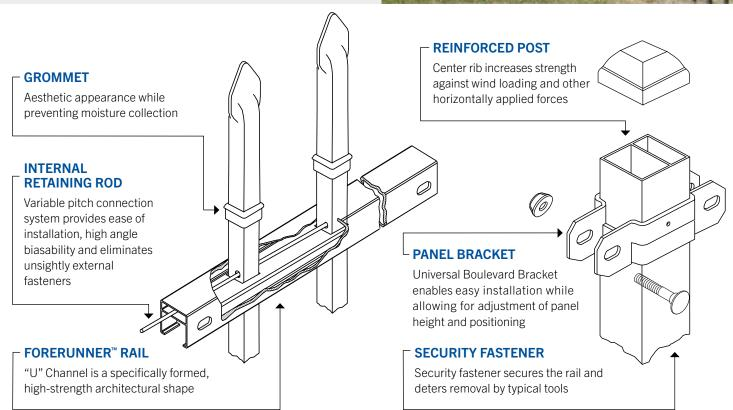


FULLY RAKEABLE PANELS



STAIR-STEPPING PANELS





ECHELON II®

Industrial Ornamental Aluminum Fence









Echelon II's superior strength and durability is a result of combining top-quality design components with a maintenance-free, architectural grade finish. This revolutionary fence system is comprised of aluminum posts, panels, and mounting brackets that are easily installed along any terrain.

- Water Treatment & Storage
- Public Housing Authorities
- State Facilities
- Stadiums & Event Centers
- Schools & Universities
- Municipal Facilities
- Airports
- Parks & Recreation
- Hospitals

PICKETS

RAILS

POSTS

HEIGHTS

1" SQ. x .062"

1.75" x 1.75" x (.070" SIDE & TOP WALL) **FORERUNNER™ RAILS**

2.5" SQ. x .080" 3" SQ. x .120"

4', 5', 6', 7', 8', 9', 10'
Custom heights also available



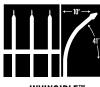
Echelon II gate options vary from swing gates for pedestrian or vehicle access to sliding gates for high-functioning points of entry. Each of these gate systems is individually constructed to provide project specific performance.

STYLES









INVINCIBLE™

ADORNMENTS











QUAD FLARE

ROYALTY

BALL CAP

(internally secured)

Refer to color sample for actual color

COLORS









Custom colors also available







ECHELON II ALUMINUM RAIL STRENGTH COMPARISON

STRUCTURAL PARAMETERS		FORERUNNER™ ECHELON II	SQUARE RAIL INDUSTRIAL	
Architectural Profile of rail shape. Vertical Design Loads are per rail. (For capacity of fence panel, multiply by number of rails)		→ 1.750" → 1.750" 1.750"	1.625" 	
T _{eff} = Effective Wall Thickness (inches)		.070	.100 / .070	
S _v = Section Modulus (inches vertical)		.125	.135	
S _h = Section Modulus (inches horizontal)		.260	.260	
Vertical Load Data PV _f = Ultimate Vertical	6' span	243#	262#	
	8' span	182#	182#	
Horizontal Load Data PH _r = Ultimate Horizontal	6' span	505#	499#	
	8' span	379#	373#	
Vertical Load Data* PV _d = Vertical Design Load @ 66° F _y	6' span	145#	145#	
	8' span	109#	109#	
Horizontal Load Data* PH _d = Horizontal Design Load @ 66° F _y	6' span	303#	299#	
	8' span	227#	224#	

^{*} Recommended load value for safe structural design / allowable strength $= .66^{\circ}$ F







ECHELON PLUS®

Ornamental Aluminum Fence









Echelon Plus has taken the quality and performance of aluminum ornamental fencing to a higher level. The strength characteristics of the reinforced rail and posts, coupled with a superior powder coat finish, make Echelon Plus the most durable .75" ornamental picket product on the market.

PRIMARY APPLICATIONS

- Municipal Facilities
- Childcare Facilities
- Coastal Environments
- Parks & Recreation
- Schools



The sleek design and superior quality of Echelon Plus is International Building Code (IBC) compliant.

- Exceeds all IBC 2018 Handrail & Guards load requirements
- Standard 8 ft. panels yield project savings
- Redesigned rail for increased strength and maximum load capacity

PICKETS

RAILS

POSTS

HEIGHTS

.75" SQ. x .045"

1.4375" x 1.25" x (.110" SIDE / .090" TOP) FORERUNNER® RAILS


2.5" SQ. x .060"

3', 3½', 4', 4½', 5', 6' Custom heights also available



Echelon Plus gate options vary from swing gates for pedestrian or vehicle access to sliding gates for high-functioning points of entry. Each of these gate systems is individually constructed to provide project-specific performance.

STYLES



ADORNMENTS











secured)



FLARE

COLORS

Refer to color sample for actual color







Custom colors also available









IMPASSE II

High Security Steel Palisade Fence



Developed by the US Department of Homeland Security, the SAFETY Act established a system of risk and litigation management for claims arising out of, relating to, or resulting from an act of terrorism.

Impasse II fence systems are protected to endure the elements and are maintenance-free.



Impasse II is backed by over 30 years of excellence in the fencing industry.



Ameristar is committed to providing products that meet the Buy American Act.



Ameristar products have the opportunity to earn LEED points.



DESIGN INTEGRATION

The Impasse II framework is a raceway for wiring, conduits, and/or security cabling required around the perimeter of a project. This integrated design eliminates the need for costly trenching and boring, becoming a value-added solution for perimeter security upgrades.

When installing these security elements use Impasse II as a platform:

- Communication & Video Cables
- Intrusion Detection / Fiber Optic Cables
- Access Control Wiring
- Conduits
- Anti-Ram Cabling (Stalwart)

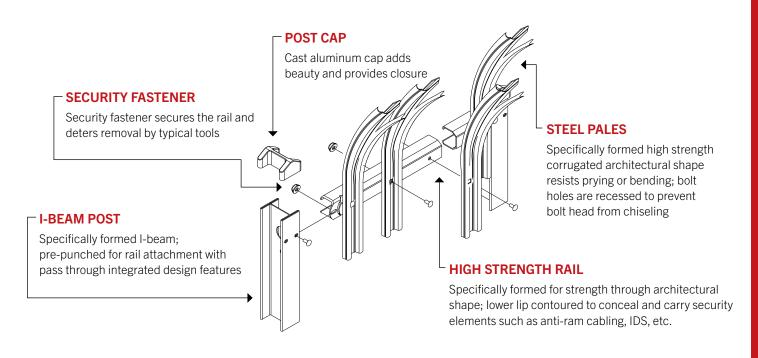


(Inside of rail shown above / view from protected side)

FABRICATION & DESIGN

- High-tensile Pre-Galvanized Steel
- Roll formed profiles yield significant system strength
- Design enables fence panels to follow terrain





IMPASSE II®

High Security Steel Palisade Fence









Maintaining a secure perimeter is your first line of defense against potential threats. Impasse II fence systems serve as a visual deterrent backed with heavy steel components that give a higher level of protection compared to the traditional chain link or architectural mesh fence alternatives.

- Military Sites
- Government Facilities
- Petroleum & Chemical Facilities
- Power Plants & Substations
- Airports
- Data Centers
- Ports of Entry
- Water Treatment & Storage

PALES

RAILS

I-BEAM POSTS

HEIGHTS

2.75" W x 14 GA.

2" x 2" x 11 GA.

3" x 2.75" x 12 GA. 4" x 2.75" x 11 GA.

6', 7', 8', 9', 10'

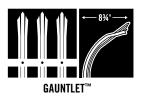


Impasse II gate options vary from swing gates for pedestrian or vehicle access to sliding gates for high-functioning points of entry. Each of these gate systems is individually constructed to provide project specific performance.

STYLES







COLORS

Refer to color sample for actual color









BLACK

BRONZE

WHITE

ANTI-SCALE OPTION

The Impasse II Anti-Scale fence system has decreased pale spacing, which deters climbing and delays those trying to cut or pry through the fence.









STALWART® PRODUCTS

Anti-Ram Vehicle Barriers

STALWART OPTIMA®

Fiber Rope Anti-Ram Barrier

STALWART®

Post & Rail Anti-Ram Crash Barrier

STALWART IS®

Anti-Ram Barrier + Security Fence

STALWART II®

Anti-Ram Barrier + Ornamental Fence

STALWART PLUS®

Anti-Ram Barrier + Architectural Mesh

Stalwart systems are protected to endure the elements and are maintenance-free.



Ameristar's fence framework for Stalwart is backed by over 30 years of excellence in the fencing industry.



Ameristar is committed to providing products that meet the Buy American Act.



Ameristar products have the opportunity to earn LEED points.



DESIGN INTEGRATION

The Stalwart framework is a raceway for wiring, conduits, and/or security cabling required around the perimeter of a project. This integrated design eliminates the need for costly trenching and boring, becoming a value-added solution for perimeter security upgrades.

Use the Stalwart framework as a platform for these security elements:

- Communication & Video Cables
- Intrusion Detection / Fiber Optic Cables
- Access Control Wiring
- Conduits
- Anti-Ram Cabling (Stalwart)



(Inside of rail shown above / view from protected side)





CRASH RATINGS

Stalwart offers multiple anti-ram ratings. Each installation can be designed with the most appropriate stand-off distance from the assets.

M50 M40 M30 PU60 PU50 PU30 K12 K8 K4



SAFETY ACT CERTIFIED

Developed by the US Department of Homeland Security, the SAFETY Act established a system of risk and litigation management for claims arising out of, relating to, or resulting from an act of terrorism.







STALWART OPTIMA®

Fiber Rope Anti-Ram Crash Barrier

Stalwart Optima Fiber Rope System redefines and sets the standard in vehicle crash protection for the 21st century. The inherently flexible and innovative design allows for multiple changes of direction with run lengths from 16' to 1,500' linear runs. A shallow footer design and simplified installation round out the innovations making Stalwart Optima the most cost-effective, economical, crash tested barrier system on the market today.

RAILS | 11" x 2.75" POSTS | 8" Diameter / 15" Set Depth

Minimum runs of 16' and greater

STALWART SYSTEMS PRIMARY APPLICATIONS

- Government Facilities
- State Facilities
- Military Sites
- Petroleum & Chemical Facilities
- Stadiums & Event Centers
- Schools & Universities

STALWART®

Post & Rail Anti-Ram Crash Barrier

The Stalwart post and rail anti-ram barrier is the most economical passive perimeter barrier on the market. The Stalwart standalone design, when installed adjacent to an existing perimeter fence, transforms the perimeter into a secure anti-crash perimeter system.

RAILS | 2" x 2" x 11 GA. I-BEAM POSTS | 3" x 2.75" x 12 GA.



STALWART IS®

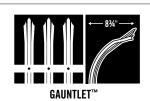
Anti-Ram Barrier + Security Fence

PALES | 2.75" x 14 GA. I-BEAM POSTS | 3" x 2.75" x 12 GA. RAILS | 2" x 2" x 11 GA.

STYLE OPTIONS










Stalwart IS unites the strongest security fence available with the most widely used anti-ram perimeter barrier. The appearance of Stalwart IS is a great visual deterrent that delivers strength and fortitude for keeping any assailant from easily breaching the perimeter.

STALWART II®

Anti-Ram Barrier + Ornamental Fence

RAILS | 2" x 2" x 11 GA. I-BEAM POSTS | 3" x 2.75" x 12 GA.

STYLE OPTIONS





Stalwart II integrates the design features of a traditional ornamental iron fence with the resilience of the Stalwart anti-ram barrier. The ornamental picket design blends into its surroundings, not drawing attention to itself, but still maintaining the requirements of an anti-ram barrier.

STALWART PLUS®

Anti-Ram Barrier + Architectural Mesh

RAILS | 2" x 2" x 11 GA. I-BEAM POSTS | 3" x 2.75" x 12 GA.

STYLE OPTIONS









Stalwart Plus combines the design components of an anti-ram barrier with the industrial appearance of architectural mesh. Diverse mesh options are available, providing varied levels of security with anti-cut and anti-climb properties.



WIREWORKS® PRODUCTS

Welded Wire Fence

WIREWORKS PLUS®

Commercial Welded Wire Steel Fence

WIREWORKS ANTI-CLIMB®

High Security Welded Wire Mesh Fence

GRIDLOCK®

Rapid Deploy Fence Barrier

Our polyester powder coated steel guarantees a maintenance-free and environmentally friendly fence.



WireWorks welded wire steel fence is backed by over 30 years of excellence in the fencing industry.



COLORS

BLACK







Refer to color sample for actual color



WHITE

TUBE BROWN **GREEN** SAND **BRONZE**

DESIGN INTEGRATION

The WireWorks Anti-Climb framework is a raceway for wiring, conduits, and/or security cabling required around the perimeter of a project. This integrated design eliminates the need for costly trenching and boring, becoming a value-added solution for perimeter security upgrades.

When installing these security elements use WireWorks Anti-Climb as a platform:

- Communication & Video Cables
- Intrusion Detection / Fiber Optic Cables

- Access Control Wiring
- Conduits
- Anti-Ram Cabling (Stalwart)



(Inside of rail shown above / view from protected side)

FABRICATION & DESIGN

WireWorks is Ameristar's line of welded wire fence, perfect for projects that require full visibility. This fence system provides unobstructed visibility, aesthetics and security while delivering a value-added fencing solution.





WIREWORKS PLUS®

Commercial Welded Wire Steel Fence

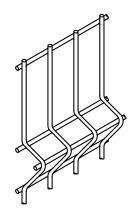


WIRE PANELS	V-FOLDS	POSTS	HEIGHTS
2" x 6" MESH / 6 GA. WIRE	2, 2, 3, 4 (4', 5', 6', 8' HEIGHTS RESPECTIVELY)	2" SQ. x 16 GA. 2.5" SQ. x 16 GA.	4', 5', 6', 8'

WireWorks Plus is the new standard in welded wire fencing

Each WireWorks Plus panel has been designed with a series of architectural "V" folds, vital to the overall reinforcement and strength of the welded wire fence system, providing:

- Unobstructed visibility
- Aesthetics
- Security



- Commercial Developments
- Parking Facilities
- Self Storage
- Parks & Recreation
- Schools & Universities
- Apartments (Multi-Family)
- Amusement Parks
- Healthcare Facilities

WIREWORKS ANTI-CLIMB®

High Security Welded Wire Mesh Fence



WIRE PANELS

RAILS

I-BEAM POSTS

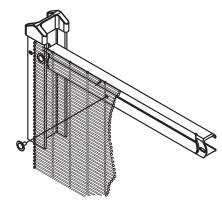
HEIGHTS

3" x .5" x 10.5 GA. (8') 3" x .5" x 8 GA. (10') 2" SQ. x 11 GA. IMPASSE II

3" x 2.75" x 12 GA. (8') 4" x 2.75" x 12 GA. (10') 8' & 10'

WireWorks Anti-Climb is a unique perimeter security system that maintains visibility while also delaying and deterring an attack. The tightly fabricated welded wire mesh is designed to provide additional protection from intruders on multiple fronts:

- The wire mesh's tight spacing makes handholds and footholds virtually impossible.
- Minimal spacing between each welded wire strand makes it difficult to cut yet still provides increased visibility.
- This fence solution is groundable and meets IEEE standards.



- Petroleum & Chemical Facilities
- Power Plants & Substations
- Manufacturing Plants
- Military Sites
- Government Facilities
- Airports
- Railway

GRIDLOCK®

Rapid Deploy Fence Barrier



WIRE PANELS

PLATED POSTS

8' x 8'

2-7/8" x PC20

COLOR

BLACK




One of a kind industrial strength security system

Designed for rapid installation using a single tool, provide complete safety and perimeter security to your site within a few hours. GridLock® can be installed on either ground or concrete and can be easily removed and reused at a later date.

- Effective Crowd Control
- Self-nesting panels & posts for simple storage
- Quickly enclose assets indoors or out

- Municipal & Local Government
- K-12 & Higher Education
- Data Centers
- Military and Government
- Critical Infrastructure



WIREWORKS® 10.5ga



.5" x 3" x 10.5ga std. option

Welded wire steel mesh combines anti-climb and anti-cut resistance with modest visual screening to deliver an increased security barrier solution.

TALON BRACKETS

Patented design for quick mounting of panel to post connection

- Rapid deployment with a single tool
- Infinite direction change opportunities
- One-sided installation with tamper-resistant design









STORAGE SOLUTIONS

When not in use, GridLock® can be stored away for future deployments. A 9' x 9' pallet can store up to 80 posts or 35 panels, which is approximately 640 or 280 linear feet of fence, respectively.



MATRIX® **PRODUCTS**

High Security Perimeter Enclosure Grid

MATRIX[®]

Mesh Infill System

MATRIX HARDENED®

Infill + Pale System

MATRIX ALPHA®

Curtain Wall System

Matrix products are protected to endure the elements and are maintenance-free.



Matrix products are backed by over 30 years of excellence in the fencing industry.



Ameristar is committed to American Act.



DESIGN INTEGRATION

Serving as a raceway for wires and cabling, the Matrix framework creates a smart perimeter platform. The design eliminates the need for costly trenching and boring, saving money without compromising security.

Available on Matrix and Matrix Hardened

The framework houses:

- Communication & video cables
- Intrusion detection/fiber optic cables
- Anti-ram cabling

- Access control wiring
- Conduits



(Inside of rail shown above / view from protected side)



PRIMARY APPLICATIONS

- Power Utilities
- Petrochemicals
- Industrial Storages
- Waters and Wastewaters
- Data Storages
- Sally Ports
- Critical Infrastructures

This innovative fence solution expands to accommodate your level of required security. Multiple mesh options allow you to select the degree of delay and site visibility. Engineered for critical infrastructure, this system unites strength with versatility to protect any asset.

ENGINEERED SOLUTIONS

Designed as a layered solution, Matrix systems exceed expectations and meet strict security standards.



CONFORMS TO IEEE GROUNDING STANDARDS



MEETS ASTM F2781 FORCED ENTRY STANDARD



MEETS ASCE 7-10 EXPOSURE C WIND LOAD




EXPANDABLE TO MEET ASTM F2656 CRASH BARRIER STANDARD



- ANIMAL MITIGATION SHIELD
- BARBED WIRE ARMS
- TECHNOLOGY POSTS

- SPIKE DETERRENT STRIPS
- **ANTI BURROW** (not shown)
- BALLISTIC PANELS (UL 752 Level 8)



MATRIX[®]

Mesh Infill System

With an expandable design, Matrix is built to accommodate multiple mesh infill options. Each infill possesses unique characteristics, allowing you to determine the level of visibility, delay and deterrence for your site.

COLORS

Refer to color sample for actual color







Matrix Systems can be upgraded to include Ballistic Shields for an added layer of security (meets Level 8 protection as defined by UL 752).



RAILS

INFILL CHANNEL

DIRECT BURY/PLATED POSTS

HEIGHTS


2" x 11 GA. C-SHAPED

3.5" x .75" ALUMINUM

I-BEAM/TANDEM I-BEAM POSTS 4" x 2.75" x 11 GA. 8" SQ. x .25 WALL

8'-8", 10'-8", 12'-9", 15'-7", 20'-10"






X-Span[°]



.75" x #9F std. option



X-Span[®] Modified




.5" x #13R (.188 strand) std. option



X-Screen®



1.5" x #14 std. option



WireWorks 8 GA. 36%



6 GA.

.5" x 3" x 8 GA. std. option .5" x 3" x 6 GA, std. option MATRIX HARDENED®

Infill + Pale System

Matrix Hardened combines X-Span® mesh infill grid and Impasse pales to create a heavy-duty security system with increased delay times. Choose from Trident™, Stronghold™ or Gauntlet™.

COLORS

Refer to color sample for actual color





RAILS



DIRECT BURY/PLATED POSTS	HEIGHTS

2" x 11 GA. C-SHAPED

2.75" x 14 GA.

PALES

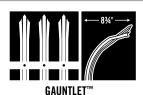
I-BEAM/TANDEM I-BEAM POSTS 4" x 2.75" x 11 GA. 8" SQ. x .25 WALL 9'-9", 11'-9", 13'-10", 16'-10"




STYLE OPTIONS









X-Span®

.75" x #9F std. option

PALE SPACING OPTIONS

STANDARD SPACING:	3.25"	62% OPACITY
ANTI-SCALE SPACING:	1.5"	81% OPACITY

MATRIX ALPHA®

Curtain Wall System

Galvanized to protect from the elements, the Matrix Alpha fence system is a baseline for perimeter security. Alpha's curtain wall architecture allows for variable post spacing, yielding reduced installation times.

FINISHES Refer to color sample for actual color









GALVANIZED



INFILL COVER

3.5" x .50" ALUMINUM

RAIL TO INFILL BRACKET

1" x .125"

2" x 16 GA.

DIRECT BURY/PLATED POSTS

4" SQ. x 11 GA. 3" x 6" x 14 GA. & .1875" WALL 6" SQ. x .1875" WALL

HEIGHTS

7', 8', 9', 10', 11', 12', 13', 14', 15'

Custom height options available. Standard height options available in 1/2' increments.





X-Span[®]

.75" x #9F std. option



X-Screen[°]

1.5" x #14 std. option







Modified 75



.5" x #13R Ultra & Modified (.188 strand)




WireWorks® 8 GA.



6 GA.



.5" x 3" x 8 GA. std. option .5" x 3" x 6 GA, std. option



GATES

Strength, durability and proven functionality

EXODUS EGRESS

All-in-One Pedestrian Gate Systems

TRANSPORT TRAVERSE

Engineered Cantilever Gate Systems

TRANSPORT

Engineered Cantilever Gates

PASSPORT

Steel V-Track Roll Gate Design

STYLES

- Classic
- Majestic
- Genesis
- Invincible

- Trident
- Stronghold
- Gauntlet

COLORS

Refer to color sample for actual color









Custom colors also available

EXODUS

Exodus Egress Gates come pre-installed with a specific hardware set. There are various hardware set options available; see product catalog for details. These hardware options include a gate closer, exit device and pull or trim handle set. Exodus Double gates include removable mullion posts and are only available in the flange mounting option.

Hardware set options available to meet California building code.



TRANSPORT TRANSVERSE

TransPort is a revolutionary cantilever gate system made up of three components: frame, facade and hardware.

The component design decreases the risk of damage during transit and does not require a team of installers or machinery to install the gate system. The cantilever gate can easily be installed with a standard three-man crew in about two hours.



TRANSPORT

TransPort is a revolutionary cantilever gate system made up of three components: frame, facade and hardware.

The component design decreases the risk of damage during transit and does not require a team of installers or machinery to install the gate system. The cantilever gate can easily be installed with a standard three-man crew in about two hours.



PASSPORT

Passport is an innovative roll gate system with a robust fabricated design. Its rigid framework enables the gate system to glide effortlessly across its on-grade track, and its V-Track design provides the least amount of space required for a slide gate system.

The reversible design of the PassPort roll gate insures a flawless installation by allowing the gate to be installed on either side of the gate opening.



EXODUS® EGRESS

All-in-One Pedestrian Gate System









The Exodus Egress all-in-one gate system includes pre-installed hardware and is available in both Single and Double gate models. The non-removable pins and power transfer components produce a secure gate more capable of restricting vandalism and forced entry.

Designed for full functionality out-of-the-box, the Exodus Egress gate combines frame, gate and hardware into a complete system that is plug and play ready.

- K-12 Education
- Higher Education
- Stadiums & Arenas
- Municipal Facilities
- Data Centers
- Power Utility
- Retail Outlets
- Apartments
- Assisted Living







INSTALLS IN MINUTES



MULTIPLE DESIGN OPTIONS

Exodus Egress Gates come pre-installed with a specific hardware set. There are various hardware set options available; see product catalog for details. These hardware options include a gate closer, exit device and pull or trim handle set. Exodus Double gates include removable mullion posts and are only available in the flange mounting option.

Hardware set options available to meet California building code.



FEATURES

- Pre-installed panic hardware
- 18 hardware set options
- Pre-hung gate assembly
- 3 mounting options
- Left- or right-hand swing
- Removable threshold
- Multiple infill options
- 2 gate operator options

MOUNTING

Single Mounting Options

- Flange
- Plated
- Direct Bury

Double Mounting Options

■ Flange

INTEGRATIONS

- Montage II
- Aegis II
- Impasse II
- Matrix
- Matrix Hardened
- Matrix Alpha

COLORS

Refer to color sample for actual color









INFILLS

Various infills and hardware available. Some options not shown.



PERFORATED METAL



X-SPAN Modified



1" PICKET WITH EXPANDED METAL



1" PICKET WITH PERFORATED METAL



IMPASSE PALE WITH EXPANDED METAL Anti-Scale available



IMPASSE PALE WITH PERFORATED METAL Anti-Scale available

TRANSPORT TRAVERSE

Engineered Cantilever Gate Systems









TransPort Traverse is an engineering marvel that challenges the status quo of typical cantilever designs. Its unique bottom track with carriage support rollers perfectly balances the entire gate structure over a single axis for smooth, effortless transition.

- K-12 Education
- Higher Education
- Stadiums & Arenas
- Municipal Facilities
- Data Centers
- Power Utility
- Retail Outlets
- Apartments
- Assisted Living

- Increased frame architecture for improved durability and high functionality
- Decreased framework counterbalance so big gates fit in smaller spaces
- Larger gate options

KNOCKDOWN GATE SYSTEM
ASSEMBLED ON-SITE
EASE OF TRANSPORT

FABRICATION & DESIGN

Most engineered cantilever gate systems are fully welded, but TransPort Traverse is a knockdown gate system and is assembled on-site. This innovative design is less likely to be damaged during transit and takes up less space, maximizing the amount of material that can be shipped on a single truck.



UPRIGHTS	2.5" x 16 GA. PRE-GALV STEEL
DIAGONAL SUPPORTS	2" x 16 GA. PRE-GALV STEEL
BOTTOM TRACK	3.75" x 6.5" ALUMINUM PROFILE
TOP TRACK	3" x 5.5" ALUMINUM PROFILE
HEIGHT	4'-10'
OPENINGS	6'-30'
TRACK SPLICE	> 18' OPENINGS

COLORS

Refer to color sample for actual color



Custom colors also available

TRANSPORT TRAVERSE II®

1" Ornamental Picket Design 6'–30' Gate Openings

Matches: Montage II, Echelon II, Aegis II

TRANSPORT TRAVERSE IS®

2.75" Security Pale Design 6'–24' Gate Openings

Matches: Impasse II, Impasse II AntiScale

STYLES



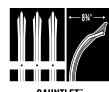












NOTE: Styles, colors and adornments are based upon fence system. Some options not shown.

STYLES

TRANSPORT®

Engineered Cantilever Gates

2" SQ. x .25" wall uprights & diagonal braces 5" x 2" Fast-Trak









TRANSPORT II

Matches: Montage II, Echelon II & Aegis II

TRANSPORT IS

Matches: Impasse II

TRANSPORT ESTATE

Matches: Aluminum Estate Entry Gates

TRANSPORT LINK

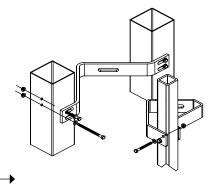
Matches: Chain link fence design

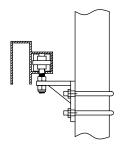
TRANSPORT GATE HARDWARE

Unlike other engineered cantilever gates, Transport gates greater than 24' openings come equipped with 4 internal trollies that distribute the weight of the gate as it is opened and closed.



- K-12 Education
- Higher Education
- Stadiums & Arenas
- Municipal Facilities
- Data Centers
- Power Utility
- Retail Outlets
- Apartments
- Assisted Living






PASSPORT®

Steel V-Track Roll Gates

2" SQ. x 12 GA. uprights & diagonal braces 2" x 4" x 11 GA. bottom rail (notched & plated for v-track wheels)









PASSPORT COMMERCIAL

Matches: Montage Plus, Montage Commercial & Aegis Plus

PASSPORT II

Matches: Montage II & Aegis II

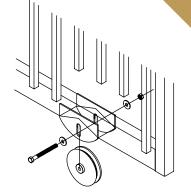
PASSPORT IS

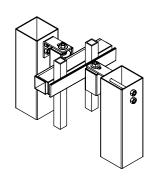
Matches: Impasse II


PASSPORT GATE HARDWARE

The PassPort roll gate design has been matched with equally superior hardware. The v-track rollers are designed to support more than the recommended load, and provide an effortless balance that glides smoothly across its gate opening.

- Water Treatment & Storage
- Municipal Facilities
- Government Facilities
- Airports
- Manufacturing Plants
- Petro & Chemical Facilities
- Power Plants & Substations
- Schools & Universities
- Stadiums & Event Centers







BOLLARDS & BARRIERS

Perimeter Security Products

BOLLARDS

Fixed, Removable and Retractable (automated or manual)

BARRIERS

Vehicle Wedges, Beams, Drop Arm, and Manual Gate

Refer to Bollards & Barriers Guide for more in-depth information







BOLLARDS

Ameristar's line of fixed, retractable and removable security bollards are available in a variety of styles and crash ratings to fit your project's needs.



FIXED BOLLARDS

BULWARK

- M30/P1 single bollard
- M30/P2 three bollard array
- Eng. M50/P1 single bollard

DS22

■ K12/L3 three bollard array

DS25

■ K4/L3 three bollard array

GLADIATOR

■ M50/P1 five bollard array

SP1000

- M40/P2 equivalent
- PAS68 tested three bollard array

SMB

■ K4/L3 single bollard

RETRACTABLE BOLLARDS

SP100

- PU30/P2 equivalent
- PAS68 tested at 7700 lbssingle bollard

TITAN

■ K12/L3 three bollard array

DEFENDER

■ K4/L2 three bollard array

SP1000

■ M50/P1 single bollard

BARRIERS

Ameristar's line of crash-tested barriers offers exceptional security and access control to defend your facility against vehicular threats.





- Engineered Solutions Available
- Custom HPU enclosures available (i.e. color, climate controlled, ballistic, etc.)
- HPU with weather resistant enclosures
- Access Control Integration
- Cold Weather Kits

ACTIVE BARRIERS

PATRIOT - Rising Beam

■ M50/P1

SENTINEL - Vehicle Wedge

■ K12/L3

M530 - Drop Arm

■ M30/P1

CITYSCAPE - Manual Gate

■ M40/P2 equivalent





Why Choose Ameristar?

KNOWLEDGE AND EXPERIENCE

For over 40 years we've delivered aesthetically pleasing, high-quality and innovative fencing products with superior design strength and easy installation.

PROVEN CAPABILITIES

Our integrated in-house processes, extensive raw materials and finished goods inventory translate into quality, on-time delivery.

INDUSTRY LEADERSHIP

We continually raise the bar in manufacturing customer-focused solutions. Our high standards produce premium products that go beyond merely meeting minimum industry standards.









ASSA ABLOY

AMERISTAR®